

Hall-Effect Through-Shaft Rotary Position Sensor



KEY FEATURES



True, contactless operation

Without any gears or mechanical interfaces the sensor is easily assembled and calibrated and subject to limited wear and tear over lifetime.



Through-hole design

Allows shaft insertion from top or bottom, simple assembly and makes it even more suitable in applications where Shaft Sensor space is limited.



360 degree absolute position feedback

Endless mechanical rotational angle without dead band, keeps the position on power loss with programmable electrical angles from 15 to 360 degrees.



Made for harsh environments

The rugged package protects the sensor from dust, moisture, vibration and extreme temperatures for usage in the most demanding environments.



Durable and robust design

The non-contacting design allows for an extra-long product lifetime of up to 50 million cycles.



Adaptable to your requirements

Programmable transfer function and switch outputs as well as different output protocols and redundancy levels available.

DESCRIPTION

The PST-360 position sensor combines a throughshaft design with accurate absolute position feedback and a true non-contacting sensing element that does not rely on gears or other rotating parts.

This innovative and unique patented design complements the attributes of the target application and maintains the mechanical integrity of the application by design. As the sensor is mounted directly at the pivot point no levers, connecting rods or other mechanical interfaces are needed. Furthermore it adapts to shaft's eccentricity, mounting tolerances and mechanical wear over the life of the application.

The endless rotation sensor is highly configurable with a programmable angular range between 15 and 360 degrees, different signal output options and support for low and high-voltage power supply. Multi-turn configurations are available on request.

APPLICATIONS

Industrial

- ► Autonomous warehouse robotics
- ▶ Robotics and automation feedback
- ► Robot arm position
- ► Valve monitoring
- ► Conveyor operation

Transportation

- ► Steering angle
- ► Pedal position
- ► Fork height and mast tilt
- ▶ Bucket position
- ► Hitch position
- ▶ Boom angle
- ▶ Joystick controls

Marine

- ► Steering and shifter sensor
- ► Engine throttle

Home and Building Automation

► HVAC systems

Medical

- ► Electric hospital bed
- ► Mobility chair steering and throttle

Hall-Effect Through-Shaft Rotary Position Sensor

MECHANICAL SPECIFICATIONS				
Rotational life	Up to 50.000.000 cycles			
Mechanical angular range	360° (endless rotation)			
Rotor diameter ¹	14mm 17mm			

¹Other rotors on request

ELECTRICAL SPECIFICATIONS					
Linearity ¹ Analog, PWM, SPI CAN		±1% absolute (±0.5% upon request) ±3 degrees absolute			
Electrical angular ra	nge ²	Programmable from 15° to 360°			
Output		Analog (ratiometric), PWM Serial Protocol (SPI) CAN SAE J1939 CAN Open			
Switch output		Programmable upon request			
Resolution Analog, CAN, PWM SPI		Up to 12 bit Up to 14 bit			
Supply voltage ³ Analog, PWM, SPI Analog, PWM, SPI, CAN		5V ±10% 7V to 15V			
Single version Supply current Redundant version CAN version					
Voltage protection		±10 V			
Self-diagnostic features		Yes			

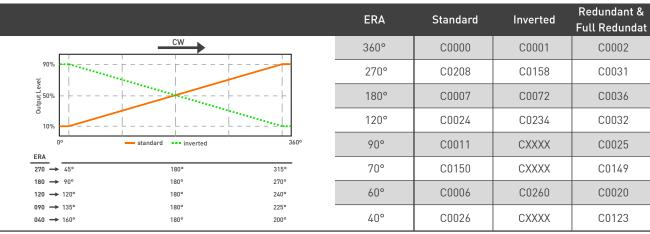
¹Ferromagnetic materials close to the sensor (i.e. shaft, mounting surface) may affect the sensor's linearity.

² For information on multi-turn sensors please contact Piher

ENVIRONMENTAL SPECIFICATIONS					
Operating and storage temperature ¹	Analog, PWM, SPI CAN				
Shock		50g from 15° to 360°			
Vibration		5-2000 Hz; 20g; Amax 0,75 mm			
Sealing ²		IP67, IP69K			
Approval		CE ³			

¹Other specifications available

OUTPUT FUNCTIONS



All output functions listed are centered in 180°. Output level from 10% to 90%

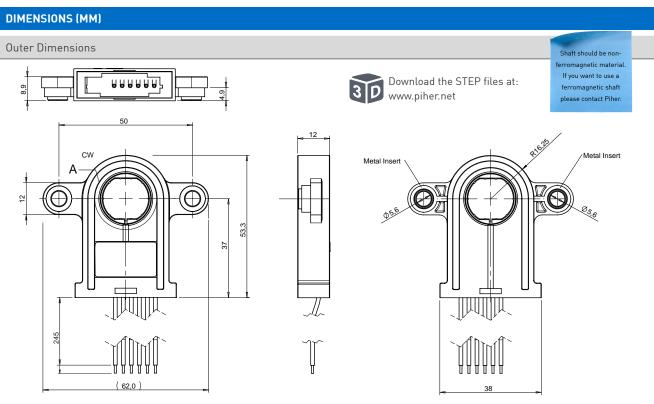
Linearity is assured within the electrical rotational angle (ERA) only. Other output functions available on request.



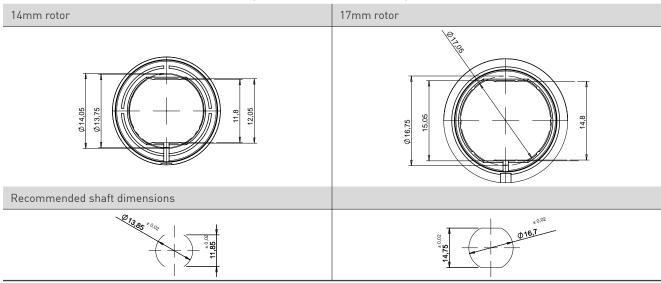
² IP rating on electronics

³ EMC-testing according to standards EN 61000-6-2 and EN 6100-6-3. CE-approval applies to analogic-simple and analogic-redundant models.

Hall-Effect Through-Shaft Rotary Position Sensor



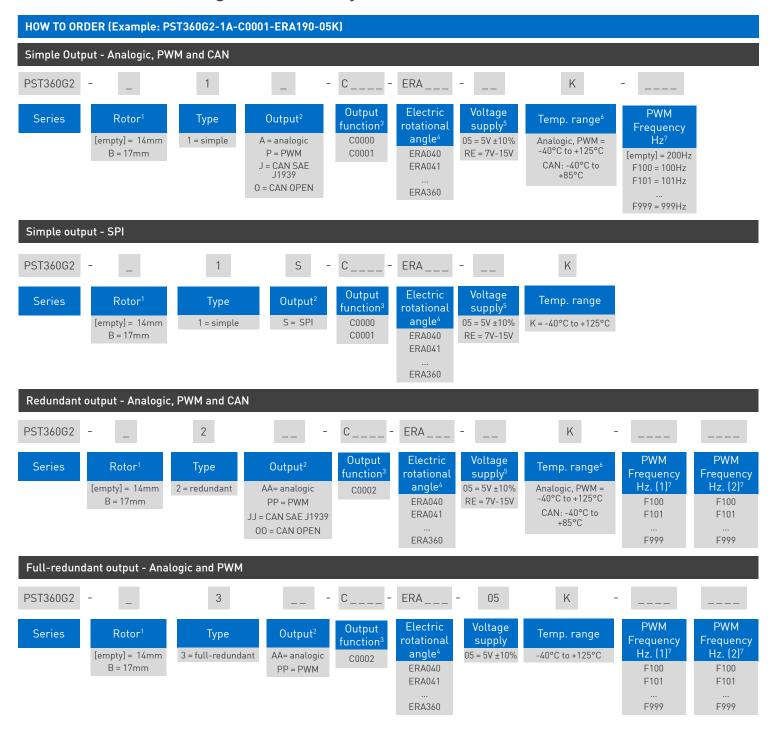
Sensor shown above is the 17mm version with the rotor at zero position. Sensor is delivered at random position. Wires: 0.35mm² TXL SAE J1128



CONNECTION SCHEME								
Color	r Simple		Redundant		Full-redundant	CAN	SPI	
	5V	7V to 15V	5V	7V to 15V				
Brown	Power supply	Power supply	Power supply	Power supply	Power supply 1	Power supply	Power supply	
Blue	Ground	Ground	Ground	Ground	Ground 1	Ground	Ground	
Black	Signal output	Signal output	Signal output 1	Signal output 1	Ground 2	CAN High	MOSI	
White	n/a	n/a	Signal output 2	Signal output 2	Signal output 2	CAN Low	/SS	
Red	n/a	n/a	n/a	n/a	Power supply 2	n/a	n/a	
Yellow	n/a	n/a	n/a	n/a	Signal output 1	n/a	n/a	
Grey	n/a	Not used	n/a	Not used	n/a	n/a	SCLK	

More instructions of use on www.piher.net. Connector assembly available on request.

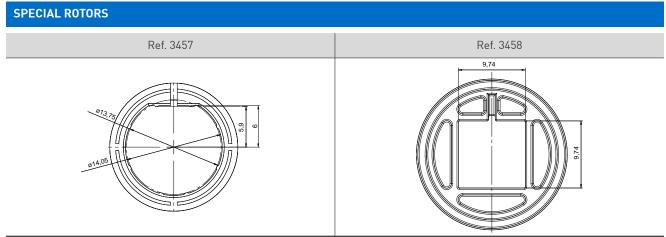
Hall-Effect Through-Shaft Rotary Position Sensor



- 1 Other rotors available on reques
- 2 The analog output is ratiometric, proportional: for supply voltage "5V" to input voltage; -for supply voltage "RE" to 5V.
- $3\ Other\ output\ functions\ available,\ please\ check\ availability.\ Enter\ CXXXX\ as\ long\ as\ the\ new\ output\ function\ is\ not\ defined.$
- 4 Models with ERA < 40° available on request .
- 5 CAN models are available in 7V-15V. For other voltages up to 25V: check availability.
- 6 CAN models: other temperatures to be studied on request.
- $7\ \mathsf{Leave}$ empty if not applicable. Default frequency is 200 Hz.

check inventory

Hall-Effect Through-Shaft Rotary Position Sensor



For more information visit: www.piher.net

MOUNTING INSTRUCTIONS

- Place the component on a flat surface.
- Fit the shaft of the application (see recommended shaft dimensions) through the sensor's rotor avoiding any mechanical play/wobble.
- Fasten the two M5 screws (M5 washers are recommended).

OUR ADVANTAGE

- ▶Leading-edge innovative position sensing solutions
 - Contactless (Hall-effect and Inductive Technology)
 - Contacting (Potentiometers, Printed Electronics)
- ▶Engineering design-in support
- ▶All our products can be customized to fit target application and customer requirement
- ▶Capability to move seamlessly from development to true high-volume production
- ▶ A global footprint with global engineering and commercial support
- ▶One-stop shop not limited to position sensors (temperature, pressure, gas,...) through group collaboration
- ▶Flexibility and entrepreneurship of a medium-sized company with the backing of Amphenol Corporation









Please always use the latest updated datasheets and 3D models published on our website.

Disclaimer:

The product information in this catalog is for reference purposes. Please consult for the most up to date and accurate design information.

Phier Sensors & Controls S.A., its affiliates, agents, and employees, and all persons acting on its or their behalf (collectively, "Piher"), disclaim any and all liability for any errors, inaccuracies or incompleteness contained herein or in any other disclosure relating to any product described herein.

Piher disclaims any and all liability arising out of the use or application of any product described herein or being information provided herein to the maximum extent permitted by law. The product specifications do not expand or otherwise modify Piher's terms and conditions of sale, including but not limited to the warranty expressed therein, which apply to these products.

No license, express or implied, by estoppel or otherwise, to any intellectual property rights is granted by this document or by any conduct of Piher.

The products shown herein are not designed for use in medical, life-saving, or life-sustaining applications unless otherwise expressly indicated. Customers using or selling Piher products not expressly indicated for use in such applications do so entirely at their own risk and agree to fully indemnify Piher for any damages arising or resulting from such use or sale. Please contact authorized Piher personnel to obtain written terms and conditions regarding products designed for such applications.

Product names and markings noted herein may be trademarks of their respective owners. Information contact authorized Piher personnel to obtain written terms and conditions regarding products designed for such applications.

Product names and markings noted herein may be trademarks of their respective owners. Information contained in this document complies with all relevant export control regulations. If you are in any doubt about the export control restrictions that apply to this information, please contact the sender immediately. For any Piher Export

CONTACT

Piher Sensing Systems

Polígono Industrial Municipal Vial T2, Nº22 31500 Tudela, Spain

sales@piher.net

+34 948 820 450



NEED QUICK HELP?

Our Al Virtual Assistant is available 24/7 to provide instant support visit chat.piher.info now!



