

### Miniature Hall-Effect Through-Shaft Rotary Position Sensor



#### **KEY FEATURES**



**True, contactless operation**Without any gears or mechanical

interfaces the sensor is easily assembled and calibrated and subject to limited wear and tear over lifetime.



### Fits in the smallest of spaces

With a footprint of less than 18 x 18mm, height of 5.9mm and less than 3g this rotary sensor can be used in even the most space-constraint application.



### Through-hole design

Allows shaft insertion from top or bottom, simple assembly and makes it even more suitable in applications where space is limited.



360 degree absolute position feedback

Endless mechanical rotational angle without dead band, keeps the position on power loss with programmable electrical angles from 15 to 360 degrees.



### Durable and robust design

The non-contacting design allows for an extra-long product lifetime of up to 50 million cycles.



#### Adaptable to your requirements

Programmable transfer function and switch outputs as well as different output protocols and redundancy levels available.

#### **DESCRIPTION**

The MTS-360 provides a true breakthrough in contactless sensor technology by combining a through-shaft design with 360° absolute position feedback in an ultra miniature size. The result is the smallest fully featured rotary sensor on the market with reliability up to 50 million cycles.

With its tiny size, engineers can now integrate a fully featured rotary sensor directly on their PCB without the packaging issues that typically accompany encoders or other absolute position devices. The exceptionally low profile fits easily in places that were previously too small for pre-packaged rotary sensors.

The MTS-360 PCB package enables time and costsavings by easily mounting a fully featured rotary sensor including connector without the need to design a printed circuit board for the sensor.

#### **APPLICATIONS**

### Industrial

- ▶ Optical image stabilization
- ▶ Precision biomedical devices
- ▶ Instrumentation
- ► Autonomous warehouse robotics
- ▶ Robotics and automation feedback

### Home and Building Automation

► HVAC systems

### Transportation

- ▶ Valve monitoring
- ► Conveyor operation

### HVOR

- ► Autonomous steering
- ▶ Joystick controls
- ► Hand throttle position

### Miniature Hall-Effect Through-Shaft Rotary Position Sensor

MECHANICAL SPECIFICATIONS		
Rotational life	Up to 50.000.000 cycles	
Mechanical range	360° (endless rotation)	

ELECTRICAL SPECIFICATIONS			
Linearity <sup>1,2</sup>	±1% absolute (±0.5% upon request)		
Electrical angular range <sup>1</sup>	Programmable from 15° to 360°		
Output protocols	Analog (Ratiometric), PWM Serial Protocol (SPI)		
Output	Simple Redundant Full-redundant (on request)		
Switch output	Yes, programmable		
Switch accuracy <sup>1</sup>	±3°		
Resolution Analog, PWM SPI	Up to 12 bit Up to 14 bit		
Supply voltage <sup>1</sup>	5V ±10%		
Supply current Single version Redundant version	Typ 8.5 mA Typ 17 mA		
Voltage protection	+20V / -10V		
Self-diagnostic features	yes		

### **ENVIRONMENTAL SPECIFICATIONS**

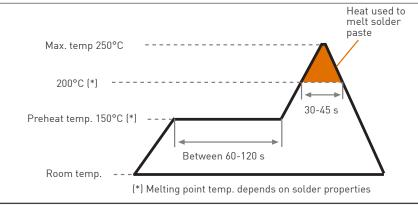
Model	MTS-360	MTS-360PCB
Operating and storage temperature <sup>1</sup>	-40° to +125°C	with connector: -40° to +105°C without connector: -40° to +125°C
Shock	50g	
Vibration	5-2000 Hz; 20g; Amax 0,75 mm	
Sealing <sup>1</sup>	IP50	

<sup>&</sup>lt;sup>1</sup>Other specifications available



Sensitive to Electro Static Discharge (ESD). Observe control procedures whenever handling semiconductor products.

### RECOMMENDED REFLOW PROFILE



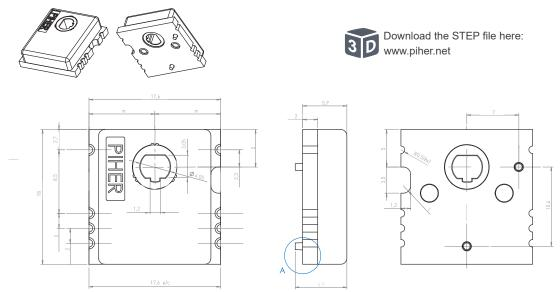
The recommended reflow profile is provided as a guideline. Optimal profile may differ due to oven type, assembly layout or other design or process variables. Customers should verify actual device performance in their specific application and reflow process. Please contact Piher if you require additional support.

<sup>&</sup>lt;sup>1</sup> Other specifications available <sup>2</sup> Ferromagnetic materials close to the sensor (i.e. mounting surface) may affect the sensor's linearity.

### Miniature Hall-Effect Through-Shaft Rotary Position Sensor

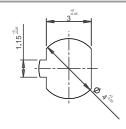
### **DIMENSIONS MTS-360**

### Outer Dimensions



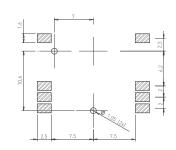
Rotor is shown at zero position. Sensor is delivered at random position

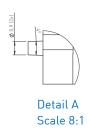
### Recommended shaft dimensions



Shaft should be ferromagnetic material. If you want to use a non-ferromagnetic shaft please contact Piher.

### Recommended footprint



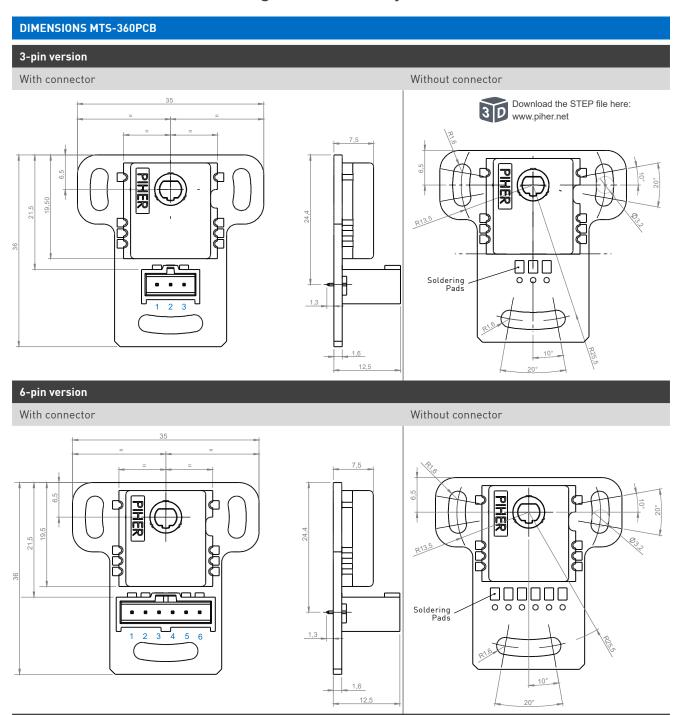


non for formagnetic shart product contact contact.

CONN	CONNECTION SCHEME					
PIN	Simple Output	Redundant Output	SPI Output			
1	Cumply valtage	Switch output 2*	Power Supply			
2	Supply voltage	Signal output 2**	Power Supply	8 765	* If the feature is not used in the application, please	
3	Switch output*	Ground	//SS		connect to ground.	
4		Ground	SCLK		** Piher can supply the	
5	Signal output**	Power supply	MOSI		recommended wiring diagram.	
6		Power supply	MOSI	PIHER	M i	
7	Ground	Signal output 1**	Ground	1 2 3 4	More instructions of use on www.piher.net	
8	Ground	Switch output 1*	Ground			

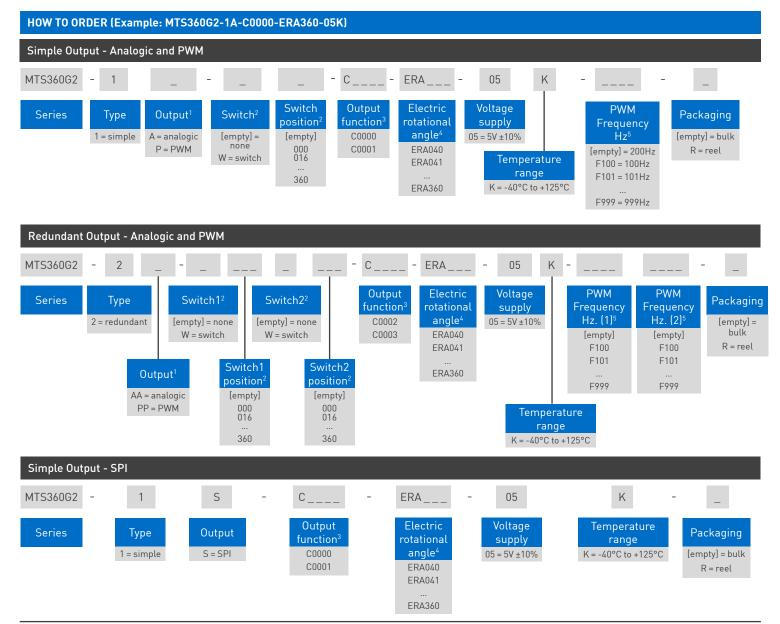
## MTS-360PCB

### Miniature Hall-Effect Through-Shaft Rotary Position Sensor

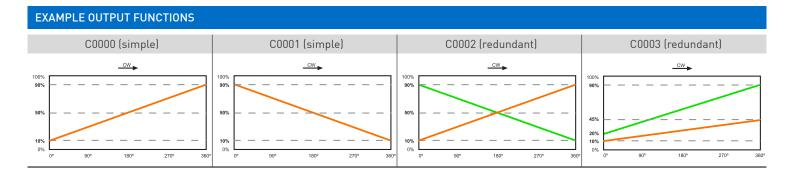


CON	CONNECTIONS						
PIN	3-pin	6-pin (simple)	6-pin (redundant)	6-pin (SPI)	Connectors	Terminals	
1	Supply voltage	Switch	Ground	SCLK	Header connector:	Recommended crimp terminals:	
2	Signal output	Switch	Signal output 2	//SS	3-pin: Molex 90136-1203 6-pin: Molex 90136-1206	Molex 90119-2120 Molex 90119-2121 Molex 90119-2122	
3	Ground	Supply voltage	Switch 2	Supply voltage			
4	n/a	Ground	Switch 1	Ground	Recommended mate connector:  3-pin: Molex 90156-0143  6-pin: Molex 90156-0146		
5	n/a	Signal Output	Signal output 1	MOSI			
6	n/a	Signal Output	Supply voltage	MOSI			

### Miniature Hall-Effect Through-Shaft Rotary Position Sensor

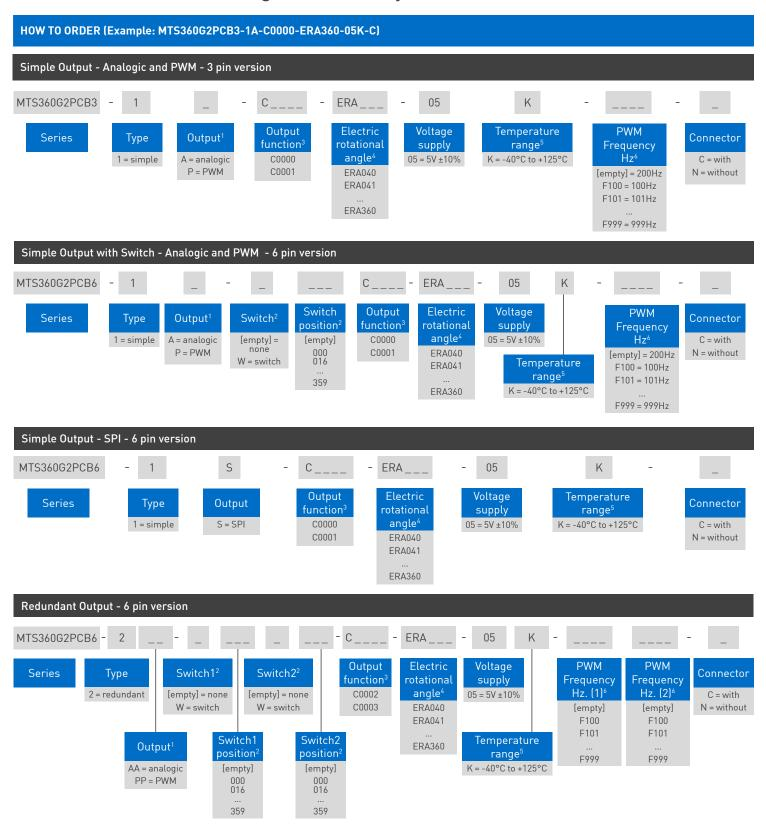


- 1 The analog output is ratiometric, proportional to input supply voltage.
- 2 Leave empty if not applicable. Switch function diagram: see next page.
  3 Other output functions available, please check availability. Enter CXXXX as long as the new output function is not defined.
  4 Models with ERA < 40° available on request
  5 Leave empty if not applicable. Default frequency is 200 Hz



## MTS-360PCB

### Miniature Hall-Effect Through-Shaft Rotary Position Sensor



<sup>1</sup> The analog output is ratiometric, proportional to input supply voltage.

<sup>6</sup> Leave empty if not applicable. Default frequency is 200 Hz



<sup>2</sup> Leave empty if not applicable. Switch function diagram: see next page.
3 Other output functions available, please check availability. Enter CXXXX as long as the new output function is not defined.
4 Models with ERA < 40° available on request
5 Temperature range is limited to +105°C for connector versions.

### Miniature Hall-Effect Through-Shaft Rotary Position Sensor

## **OUTPUT VOLTAGE DEPENDING ON SHAFT POSITION** MTS360G2-1A-W090-C0000-ERA360-05K MTS360G2-1A-W180-C0072-ERA180-05K CW 90% 90% Output Level (%) Output Level (%) 10% 10% 4 4 Switch Output (V) Switch Output (V) 3 3 180° Rotational Angle 360° 180° Rotational Angle 360° **PACKAGING** Reel - Embossed Tape (max. 400 pcs / reel) Ø 380 LABEL **ROUND SPROCKET HOLES** В **DIRECTION OF UNREELING**

Embossed tape - reel packaging not available for MTS3605G2PCB models



ELONGATED SPROCKET HOLES

### Miniature Hall-Effect Through-Shaft Position Sensor

#### **PACKAGING**

#### Bulk



Box dimensions (mm): 250x160x95

#### **OPTIONAL FEATURES AVAILABLE ON REQUEST**

- ► Special output slopes and protocols
- ▶ Full redundant version with switches
- ► Fast versions
- ► Energy harvesting versions
- ▶ IP sealing
- **▶** Connectors
- ▶ Shaft interfaces

### **OUR ADVANTAGE**

- ▶ Leading-edge innovative position sensing solutions
  - Contactless (Hall-effect and Inductive Technology)
  - Contacting (Potentiometers, Printed Electronics)
- ► Engineering design-in support
- ▶ All our products can be customized to fit target application and customer requirement
- Capability to move seamlessly from development to true high-volume production
- A global footprint with global engineering and commercial support
- ▶ One-stop shop not limited to position sensors (temperature, pressure, gas,...) through group collaboration
- ▶ Flexibility and entrepreneurship of a medium-sized company with the backing of Amphenol Corporation









Please always use the latest updated datasheets and 3D models published on our website.

Disclaimer:
The product information in this catalog is for reference purposes. Please consult for the most up to date and accurate design information.
Piher Sensors & Controls S.A., its affiliates, agents, and employees, and all persons acting on its or their behalf (collectively, "Piher"), disclaim any and all liability for any errors, inaccuracies or incompleteness contained herein or in any other disclosure relating to any product described herein.
Piher disclaims any and all liability arising out of the use or application of any product described herein or of any information provided herein to the maximum extent permitted by law. The product specifications do not expand or otherwise modify Piher's terms and conditions of sale, including but not limited to the warranty expressed therein, which apply to these products.

apply to these products.

No license, express or implied, by estoppel or otherwise, to any intellectual property rights is granted by this document or by any conduct of Piher.

The products of shown herein are not designed for use in medical, life-saving, or life-sustaining applications unless otherwise expressly indicated. Customers using or selling Phier products not seypressly indicated for use in such applications do se entirely at their own risk and agree to fully indemnify Piher for any damages arising or resulting from such use or sale. Please contact authorized Phier personnel to obtain written terms and conditions regarding off or such applications.

Product names and markings noted herein may be trademarks of their respective owners. Information contained in and/or attached to this catalogue may be subject to export control regulations of the European Community, USA, or other countries. Each recipient of this document is pensible to ensure that usage and/or transfer of any informatio contained in this document complies with all relevant export control regulations. If you are in any doubt about the export control restrictions that apply to this information, please contact the sender immediately. For any Piher Exports, Note: All products / technologies are EAR99 Classified commodities. Exports from the United States are in accordance with the Export Administration Regulations. Diversion contrary to US law is prohibited.

### CONTACT

### **Piher Sensing Systems**

Polígono Industrial Municipal Vial T2, N°22 31500 Tudela Spain

#### sales@piher.net

Europe: +34 948 820 450 Americas: +1 636 251 0855 Asia Pacific: +65 9641 8886