

15-mm carbon / cermet SMD potentiometer

The PS-15 and PSC-15 potentiometers offer control where frequent adjustment is required. The shaftless design allows for employment of different engagement mechanisms, such as a customized shaft, a motor control or a human interface adjustment. This potentiometer can also control variable outputs including frequency, change in motor speed or volume.













KEY FEATURES

- ► Excellent performance (up to 3% linearity)
- ► Carbon or cermet resistive element
- ▶ Polvester / Alumina substrate
- ▶ Up to 38 mechanical detents for tactile feedback
- ▶ Up to 100.000 life cycles
- ► IP54 protection
- ► Embossed tape packaging according to IEC 60286-3:2007
- ▶ Wiper positioned at initial, 50% or fully clockwise
- ► Linear, logarithmic and antilogarithmic tapers (PSC-15)
- ► Self extinguishable plastic (UL 94V-0) available
- ► Locating pins for accurate PCB positioning
- ▶ Low torque version available

On request

- ► Shaft and knobs
- ► Long life models for control potentiometer applications

ELECTRICAL SPECIFICATIONS

	PS-15	PSC-15							
Taper ¹	Lin	Lin, Log, Alog							
Range of values ¹ Lin Log, Alog	1KΩ≤Rn≤1MΩ n/a	100Ω ≤ Rn ≤ 5MΩ 1KΩ ≤ Rn ≤ 5MΩ							
Tolerance ¹ $100\Omega \le Rn \le 1M\Omega$ $1M\Omega < Rn \le 5M\Omega$	± 30% n/a	± 20% ± 30%							
Max. Voltage Lin Log, Alog	250 Vdc n/a	250 Vdc 125 Vdc							
Nominal power Lin Log, Alog	50°C (122°F) 0.25 W n/a	70°C (158°F) 0.50 W 0.25 W							
Residual resistance ¹	≤ 0.5% Rn (5Ω min.)								
Equivalent noise resistance	≤ 3% Rn (3Ω min.)								
Operating temperature ¹	-40°C to +85°C (-40°F to +185°F)	-40°C to +90°C (-40°F to +194°F)							

¹ Others available on request

APPLICATIONS

- ▶ Appliance program selection
- ► Thermostat adjustment
- ► Timer and control relays
- ► Consumer electronics
- ▶ Power tool controls
- ► Test and measurement equipment



15-mm carbon / cermet SMD potentiometer

MECHANICAL SPECIFICATIONS

	PS-15	PSC-15
Mechanical rotation angle ¹	265° ± 5°	
Electrical rotation angle ²	240° ± 20°	
Torque Rotational Stop	0.5 to 2.5 Ncm (0.7 to 3.4 in-oz) > 10 Ncm (>14 in-oz)	
Life ²	Up to 100k cycles	Up to 10k cycles

¹ Endless rotation available: STS-15 2 Others check availability

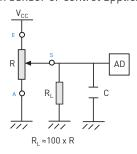
ENVIRONMENTAL TESTING

	Test method (CEI 393-1)	PS-15 ΔR(%)- typical test results	PSC-15 ΔR(%) - typical test results
Electrical life	1.000h at 50°C; 0.15W 1.000h at 70°C; 0.33W	±10% n/a	n/a ±5%
Mechanical life	1000 cycles at 10 to 15 cpm	±10% (Rn < 1M)	±3% (Rn < 1 M)
Temperature coefficient	-40°C; +90°C -40°C; +85°C -25°C; +70°C	n/a ±1500 ppm/°C ±1000 ppm/°C	±100 ppm/°C (Rn < 100K) n/a n/a
Thermal cycling	16h at 90°C and 2h at -40°C	±5%	±2.5%
Damp heat	500h at 40°C and 95% relative humidity (RH)	±15%	±5%
Vibration	2h each plane at 10Hz - 55Hz	±3%	±2%
Storage	6 month at 23°C ±2°C and 50% RH	±5%	±5%

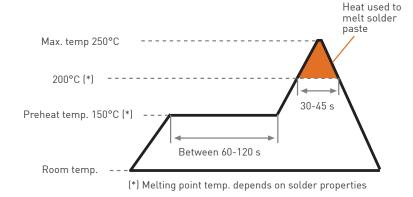
Out of range values may not comply with these results. Standard test conditions: temperature: $23^{\circ}C \pm 2^{\circ}C$ and 45% to 70% RH

RECOMMENDED CONNECTIONS

Recommended connection circuit for a position sensor or control application (voltage divider circuit electronic design).



RECOMMENDED REFLOW PROFILE

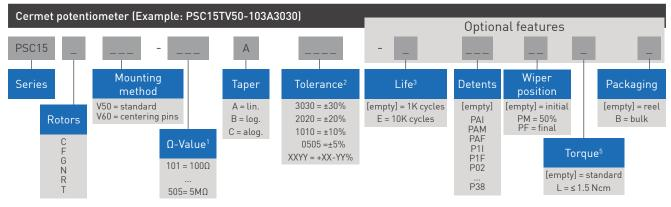


The recommended reflow profile is provided as a guideline. Optimal profile may differ due to oven type, assembly layout or other design or process variables. Customers should verify actual device performance in their specific application and reflow process. Please contact Piher if you require additional support.

15-mm carbon / cermet SMD potentiometer

HOW TO ORDER Carbon potentiometer (Example: PS15TV50-102A3030) Optional features PS15 Mounting Series Taper Life³ **Detents** Flammability⁴ Torque⁵ method V50 = standard V60 = centering pins [empty] = 10K cycles [empty] [empty] = standard [empty] = standard A = lin. U = 100K cycles PAI PAM L = ≤ 1.5 Ncm Rotors I = non-flammable Tolerance² PAF Ω-Value¹ Wiper CFGNR Packaging P1I P1F 2525 = ±25% 102 = 1ΚΩ 3030 = ±30% [empty] = initial [empty] = reel P02 XXYY = +XX-YY%PM = 50% PF = final B = bulk105= 1MΩ P38

check inventory

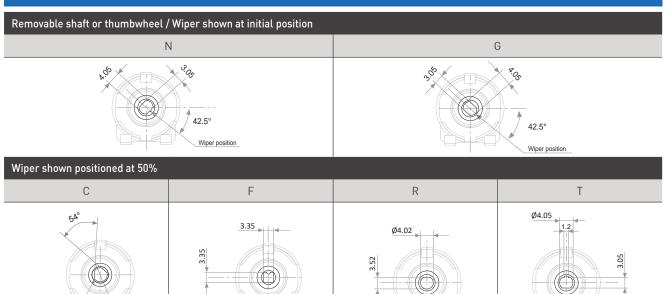


- m check inventory
- 1. Ω Value: \underline{XXX} First two digits of Ω -value; XXX Number of zeros
- 2. Tolerance: For custom tolerance, please check availability: info@piher.net
- 3. Life: Higher available. To be studied on request.
- 4. Non-flammable according to UL 94V-0: housing and rotor. PSC-15 made of non-flammable material by standard.
- 5. Torque: No detent option available for low torque models.

STANDARD CONFIGURATION										
	PS-15	PSC-15								
Life	10.000 cycles	1.000 cycles								
Non-flammable plastic	no	yes								
Detents	none									
Packaging	reel									
Wiper Position	initial									
Housing color	dark grey	brown								
Rotor color	dark grey	brown								
Torque	0.5 to 2.5 Ncm									
Linearity	Controlled linearity up to 3% upon request									
Shafts / knobs	Available separately, see PT-15 datasheet for possible options									

15-mm carbon / cermet SMD potentiometer

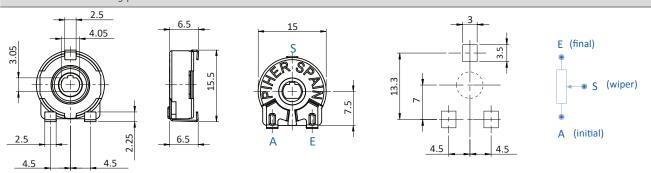
ROTORS



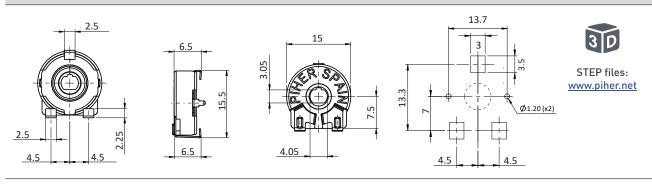
Default delivery is at initial position.

MOUNTING METHOD

V50 - without centering pins

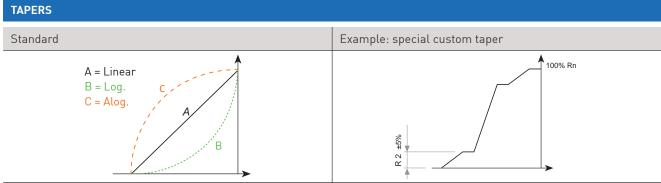


V60 - with centering pins

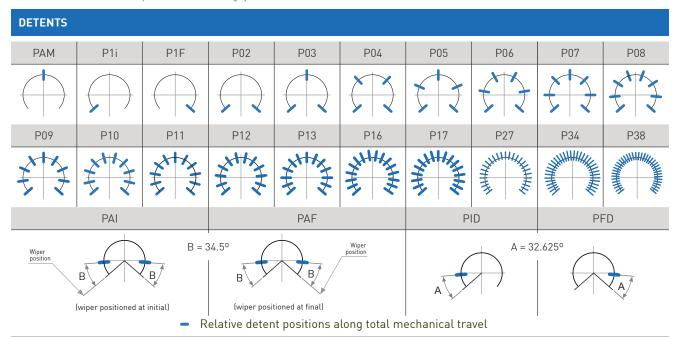


STANDA	TANDARD RESISTANCE-VALUES AND TOLERANCES																												
Resistance Ω	100	200	220	250	470	500	1K	2K	2.2K	2.5K	4.7K	5K	10K	20K	22K	25K	47K	50K	100K	200K	220K	250K	470K	500K	1M	2M	2.5M	4.7M	5M
Order Code	101	201	221	251	471	501	102	202	222	252	472	502	103	203	223	253	473	503	104	204	224	254	474	504	105	205	255	475	505
Tolerance (PS-15)	n/a 30%													n/a															
Tolerance (PSC-15)		20%													30%														

15-mm carbon / cermet SMD potentiometer

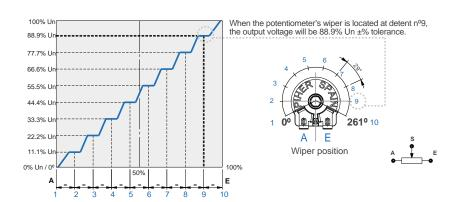


For more information on custom tapers contact Piher Sensing Systems.



- Standard mechanical life is 500 cycles.
- •Long life versions are available upon request and have the following characteristics at Ta: Potentiometers with 1 to 3 detents up to 10K cycles; Potentiometers with 4 and more detents up to 5K cycles
- Please consult Piher Sensing Systems if unique non-overlapping values at each detent position or LOG/ALOG tapers are required.
 Different output voltage values can be matched at each detent position (see next section).
- Detent torque can vary from 1.2 to 2.5 times the standard potentiometer torque. For all detents versions of more than 13 detents the detent torque will be 0.5 to 3.5 Ncm

STEPPED OUTPUTS / CONSTANT VALUE ZONES



IMPROVED REPEATABILITY

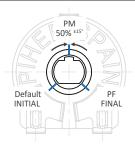
Constant value zones can be combined with strategically located mechanical detents to provide exact alignment between the electrical output (flat areas) and the mechanical detent position. This provides clear mechanical positions that are not only repeatable, but perfectly aligned electrical outputs at each of the (detent) angles. The detents also prevent output values from changing due to vibration or accidental rotor movements.

The result is a higher level of precision in controlling lighting, temperature, motor or other electronic control systems.

Contact Piher Sensing Systems for ordering information.

15-mm carbon / cermet SMD potentiometer

POSITIONING



Special delivery positions available on request.

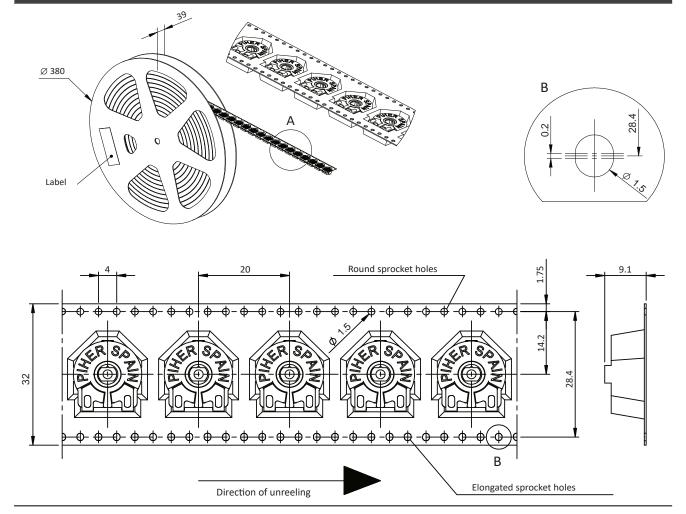
PACKAGING

Bulk (500 units per box)



Dimensions (mm): 185x85x80

Reel - embossed tape (500 pcs/reel)



15-mm carbon / cermet SMD potentiometer

OUR ADVANTAGE

- ► Leading-edge innovative position sensing solutions
 - ▶ Contactless (Hall-effect and Inductive Technology)
 - Contacting (Potentiometers, Printed Electronics)
- ► Engineering design-in support
- ▶ All our products can be customized to fit target application and customer requirement
- ► Capability to move seamlessly from development to true high-volume production
- ► A global footprint with global engineering and commercial support
- ▶ One-stop shop not limited to position sensors (temperature, pressure, gas,...) through group collaboration
- ▶ Flexibility and entrepreneurship of a medium-sized company with the backing of Amphenol Corporation









Please always use the latest updated datasheets and 3D models published on our website.

Disclaimer:
The product information in this catalog is for reference purposes. Please consult for the most up to date and accurate design information.
Piher Sensors & Controls S.A., its affiliates, agents, and employees, and all persons acting on its or their behalf (collectively, "Piher"), disclaim any and all liability for any errors, inaccuracies or incompleteness contained herein or in any other disclosure relating to any product described herein or between the product described herein or any information provided herein to the maximum extent permitted by law. The product specifications do not expand or otherwise modify Piher's terms and conditions of sale, including but not limited to the warranty expressed therein, which

apply to these products.

No license, express or implied, by estoppel or otherwise, to any intellectual property rights is granted by this document or by any conduct of Piher.

The products shown herein are not designed for use in medical, life-saving, or life-sustaining applications unless otherwise expressly indicated. Customers using or sellling Piher products not expressly indicated for use in such applications do so entirely at their own risk and agree to fully indemnify Piher for any damages arising or resulting from such use or sale. Please contact authorized Piher personnel to obtain written terms and conditions regarding of the products designed for such applications. Product names and markings noted herein may be trademarks of their respective owners. Information contained in and/or attached to this catalog may be subject to export control regulations of the European Community, USA, or other countries. Each recipient of this document is responsible to ensure that usage and/or transfer of any informat contained in this document complies with all relevant export control regulations. If you are in any doubt about the export control restrictions that apply to this information, please contact the sender immediately. For any Piher Exports, Note: All products / technologies are EAR99 Classified commodities. Exports from the United States are in accordance with the Export Administration Regulations. Diversion contrary to US law is prohibited.

CONTACT

Piher Sensing Systems

Polígono Industrial Municipal Vial T2. Nº22 31500 Tudela, Spain

sales@piher.net

+34 948 820 450



NEED QUICK HELP?

Our AI Virtual Assistant is available 24/7 to provide instant support visit chat.piher.info now!

